A ATLASSIAN



Government

Washington DC 6 March 2024 11:30am ET

Configuring Jira for Agility At Scale A DOD Case Study



Featuring:

Craeg Strong, CTO Ariel Partners



Craeg Strong



CTO, Ariel Partners

AKT, AKC, FLG, CSM, CSP, CSPO,
ITILv3, PMI-ACP, PMP, CLP, SPC,
ICP-ACC, ICP-ATF, PSM-II, PSK
CEH, ACP-JSW, AC-JPA, ACP-MJCP

www.arielpartners.com cstrong@arielpartners.com @ckstrong1

- Software Development since 1988
- Large Commercial & Government Projects
- Enterprise Architect / DevOps Engineer
- Portfolio Kanban / Flight Levels Coach
- Agile PMO / Agile Governance at Scale
- Certified Ethical Hacker
- New York & Washington DC Area





DOD Context





DoD Client

120+ Programs
2,100+ Personnel
200+ Stakeholders
\$1.03B Annual Portfolio

Business Areas Supported

Acquisition, Contracting, Finance, Logistics, Maintenance, Operations, Personnel, Transportation, and Civil Engineering

Challenges

- Unique Programs (age, complexity, tech debt)
- Different phases in SDLC
- **❖ Diverse Governance & Management Structures**

Agenda

- 1. Balancing Flexibility with Governance in your Workflows
- 2. Managing Dependencies with Program Boards
- 3. Improving Predictability for Critical Milestones





Data Center

Premium or Enterprise



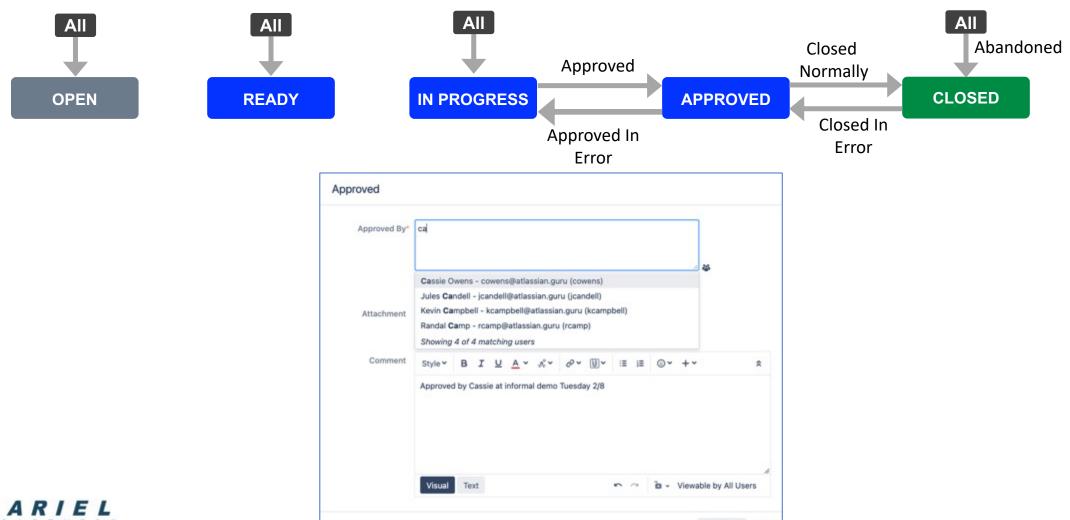




Balancing Flexibility with Governance in your Workflows



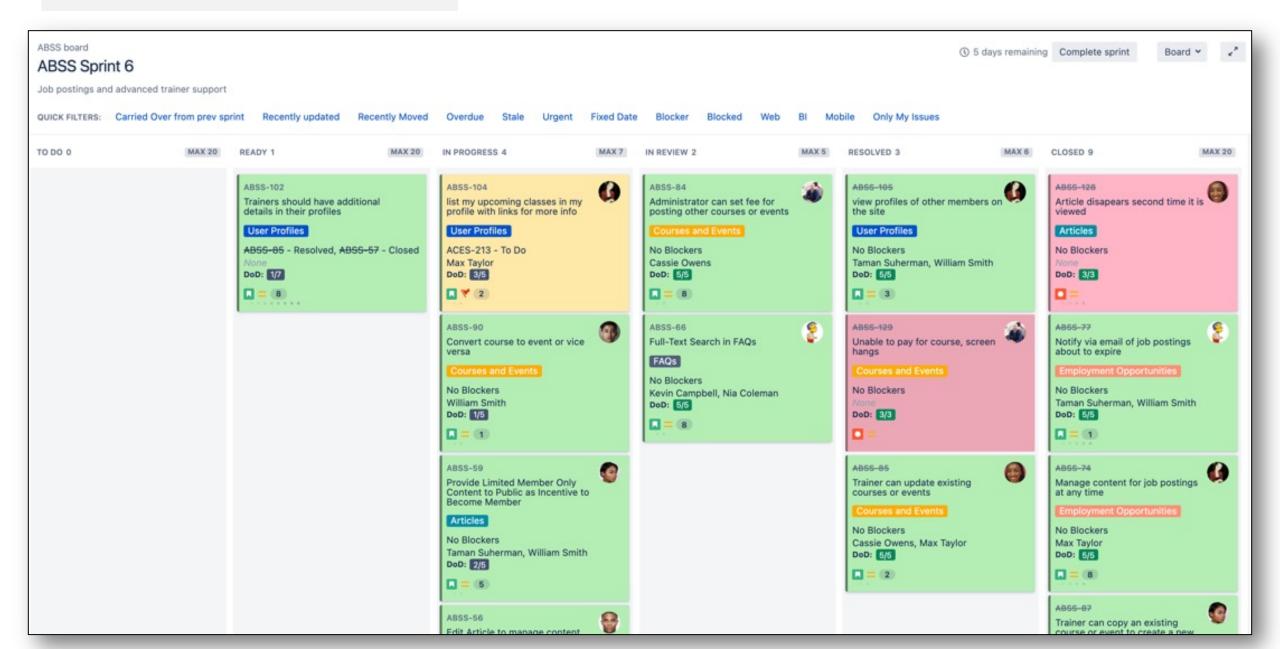
Enforcing Governance, Enabling Flexibility



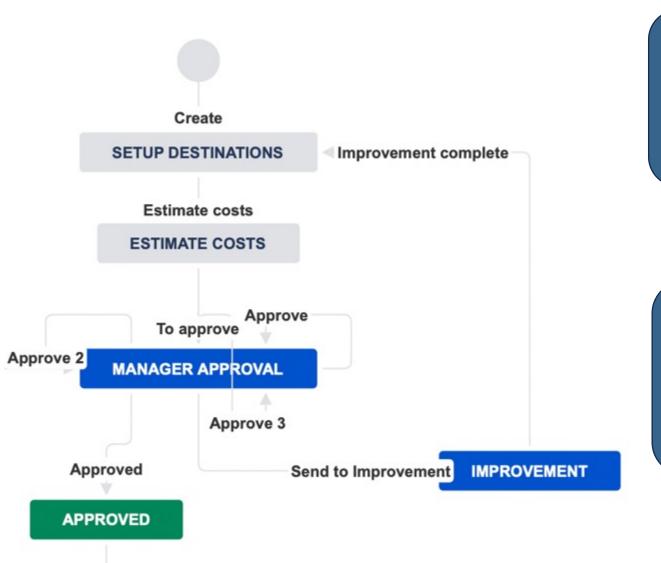
Approved Cancel



Team Boards



Multiple Levels of Approval





- □90% of Issues Flow at Speed
- ☐ Approvals Auto-Triggered when Needed
- ☐ Searchable Audit Trail





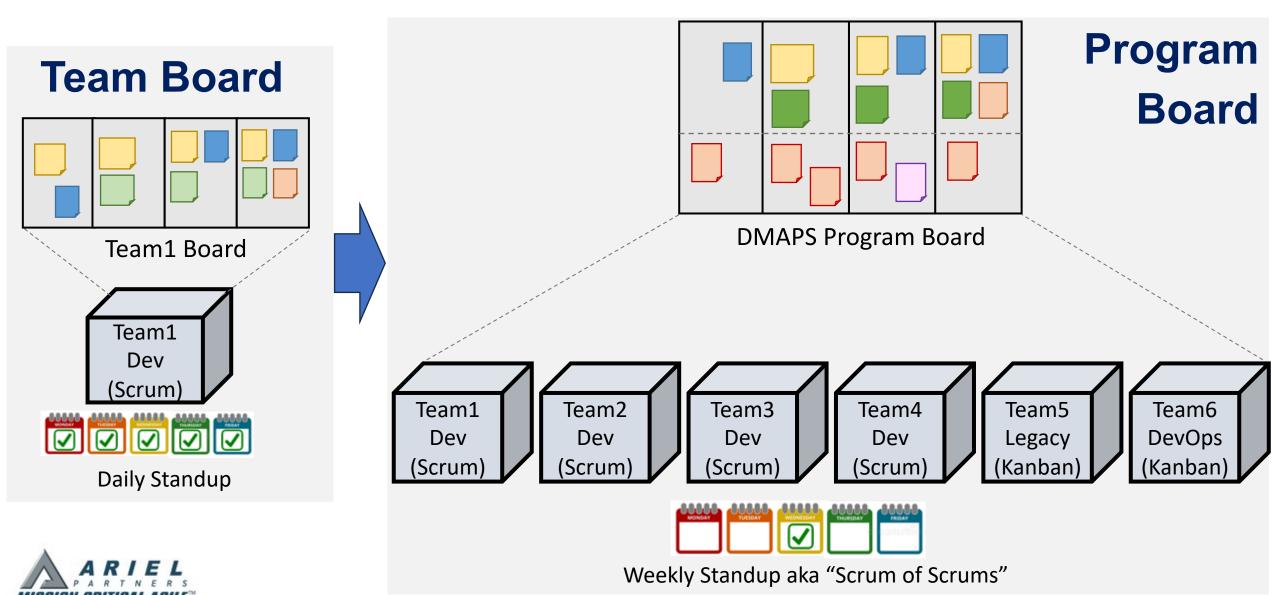
- ☐ Multiple Levels of Approval
- ☐ Approver Groups
- ☐ Escalation
- ☐ Alerts and Notifications

2

Managing Dependencies with Program Boards



Essential Scaling Practices



Supporting Multiple Teams

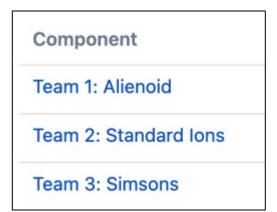
1. Configure Hierarchy with Advanced Roadmaps

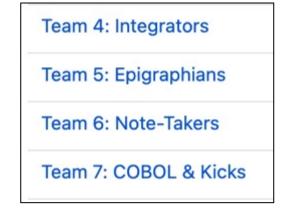
Advanced Roadmaps permissions

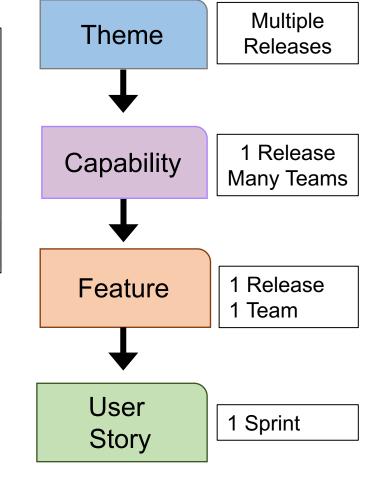
Advanced Roadmaps license details

Hierarchy configuration

2. Define Teams using Components

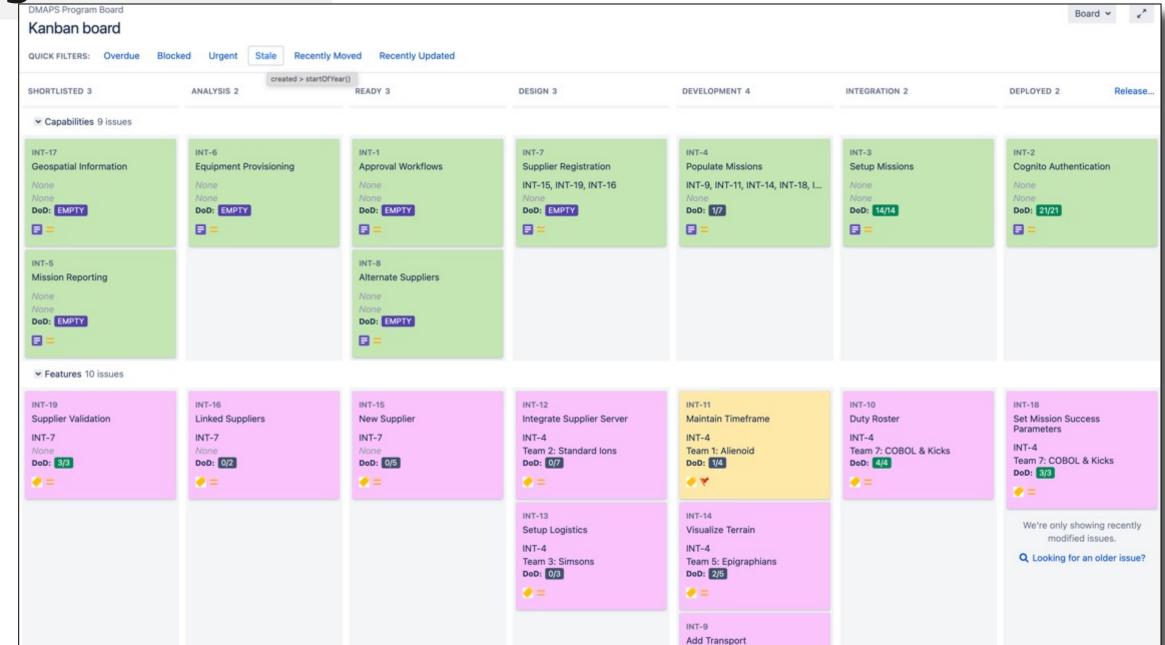








Program Board



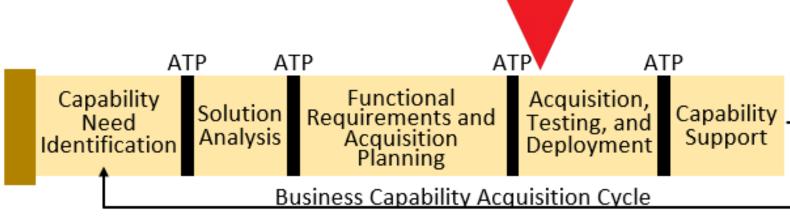


Improving Predictability for Critical Milestones via Continuous Reforecasting



DOD Appropriations ATP ATP ATP ATP ATP ATP

Defense Business Systems

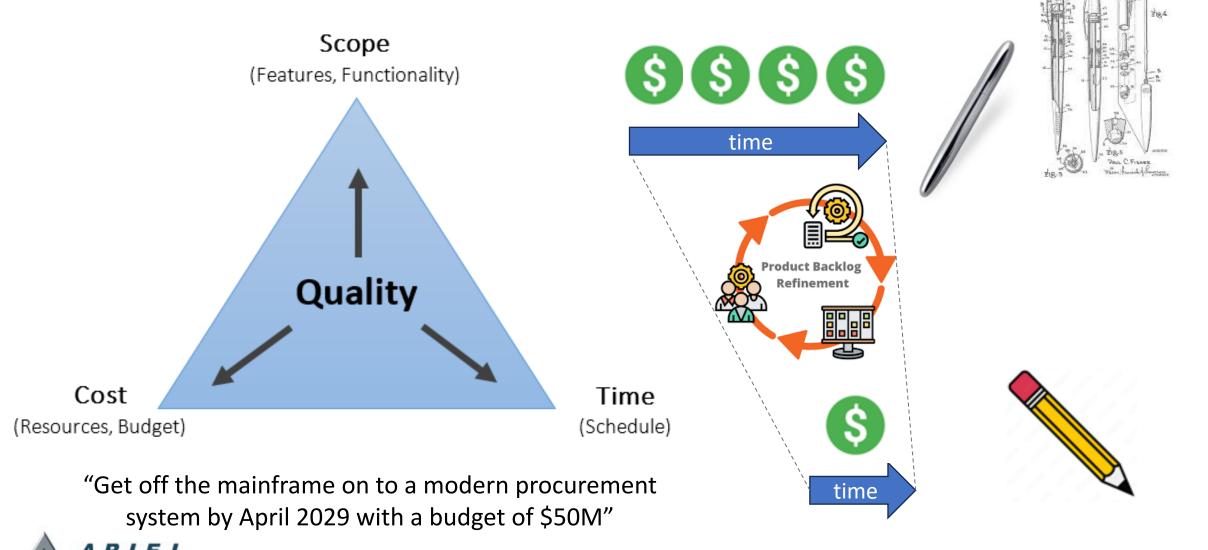


Reality Check: as a PM or technologist, by the time you come on board, you likely already have a budget, an objective, and a deadline.

- "Get off the mainframe on to a modern procurement system by April 2029, budget of \$50M"
- "Stand up a comprehensive online training environment for the Department by 2028, budget of \$40M"



Beating the Iron Triangle



Continuous Reforecasting Process

- 1. Capture Scope for Milestone in High Level Capabilities
- 2. Estimate Number of User Stories for Each Capability
- 3. Total the Number of Stories to Be Completed
- 4. Compute Likelihood of Completion via Monte Carlo
- 5. Update Estimates Regularly Based on Actual Progress
- 6. Get Smarter By Tracking "Dark Matter"
 - 1. Expansion Rate: Uncovering Details Previously Unaccounted For
 - 2. Consolidation Rate: Finding Simpler Solutions or Deferring Extras
 - 3. Completion Rate: Delivering User Stories



Affinity Estimation



Capability2
Large
200 User Stories

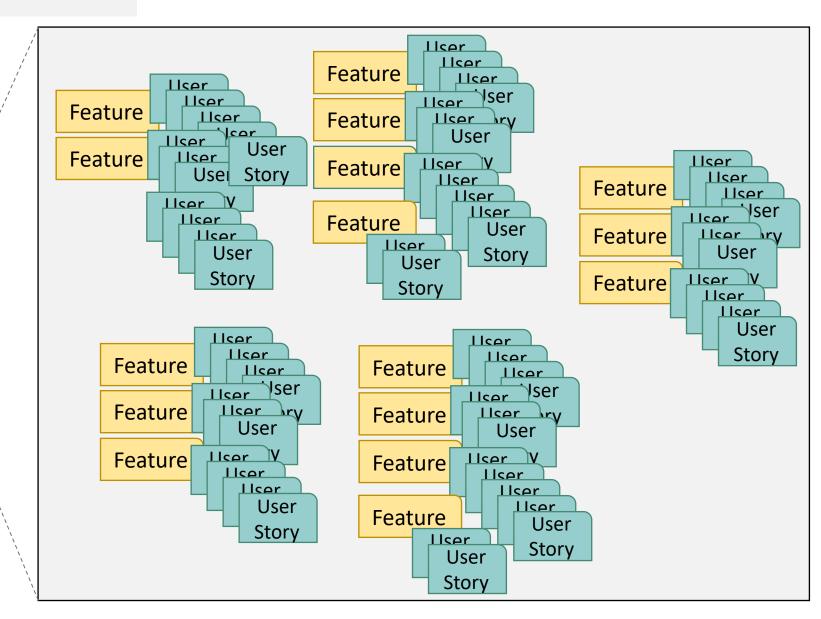
Capability3

Medium

80 User Stories

Capability4
Small

25 User Stories



Estimating Stories with JXL

JXL Computes Sum: 1,445 Stories

Sheets v

INT sheet =



T		Туре	Issue key	Summary	T-Shirt Size	Estimated Number of Stories	Actual Number of Child Stories
~		Project Project IntegrationBoard 9 issues 21 total			4	1,445	2
			INT-17	Geospatial Information	Large	200	0
			INT-8	Alternate Suppliers	Medium	80	0
	~		INT-7	Supplier Registration	Medium	80	0
	~		INT-19	Supplier Validation			1
			INT-21	A valuable story, inde			0
			INT-16	Linked Suppliers			0
		-	INT-15	New Supplier			0
			INT-6	Equipment Provisioning	Small	25	0
			INT-5	Mission Reporting	Large	200	0
	>		INT-4	Populate Missions	Medium	80	0
			INT-3	Setup Missions	Medium	80	0
			INT-2	Cognito Authentication	Large	200	0
			INT-1	Approval Workflows	Extra Large	500	0

Tracking Dark Matter

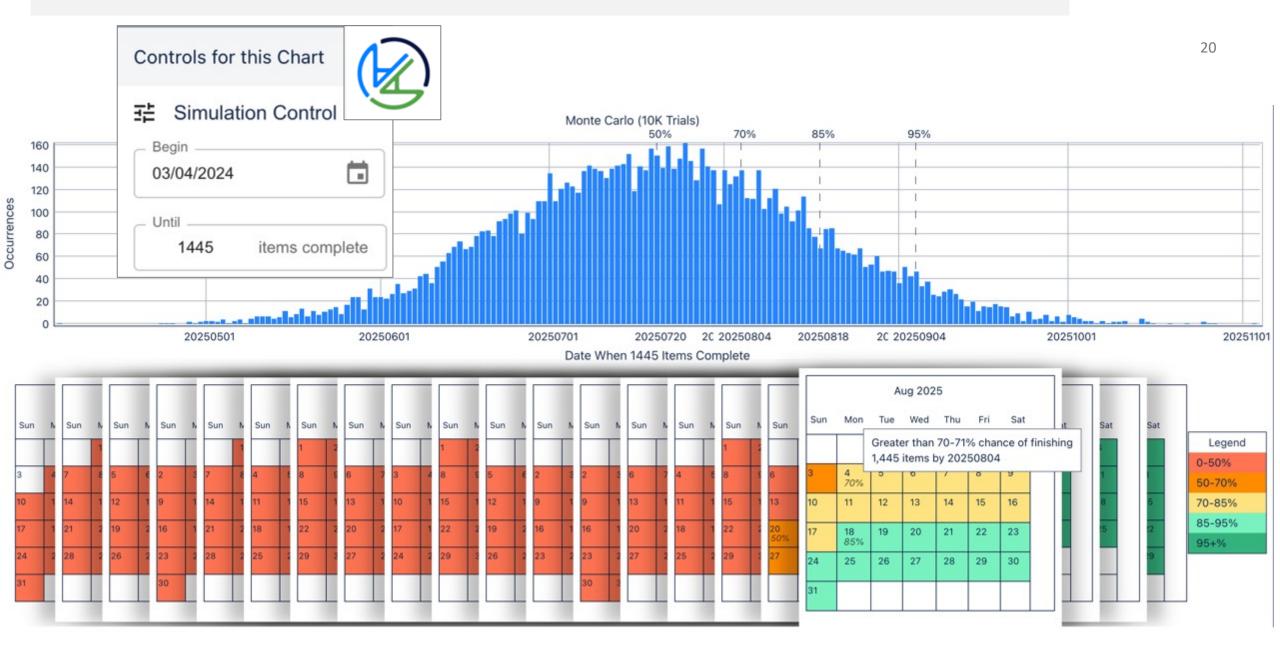
	Estimated Total	ADDED / REMOVED	TOTAL GROWTH	AVG GROWTH	Actual Completed	Total Completed	Percent Completed
11/1/23	1445	50	50	50	10	10	1%
12/1/23	1495	10	60	30	22	32	2%
1/1/24	1550	80	140	47	18	50	3%
2/1/24	2300	1000	1140	285	16	66	3%
3/1/24	2100	600	1740	348	33	99	5%
4/1/24	2600	-500	1240	207	30	129	5%
5/1/24	2450	-100	1140	163	35	164	7%

Our forecasts get increasingly accurate thanks to the law of large numbers...

1. Over time, rate of change tends to stabilize

2. Over time, average throughput tends to stabilize

Computing Likelihood of Meeting Deadline



Examples we Reviewed Today

No	Example	Jira Features and Plugins
1	Balancing Flexibility with Governance in your Workflows	Workflow design, Standard Transitions, Global Transitions, Validators & Post Functions, Transition Screens, JSU Plugin, Color Cards Plugin
2	Program Boards for Coordinating Teams of Teams	Extra Issue Type Customization, Advanced Roadmaps, Custom Fields, Dependency Links, Checklist for Jira Enterprise Plugin, Script Runner Plugin
3	Improving Predictability Critical Milestones via Continuous Reforecasting	Extra Issue Type Customization, Advanced Roadmaps, Custom Fields, Dependency Links, JXL Plugin, Actionable Agile Plugin

A ATLASSIAN

teamtour

Government



Contact Us!

Plugins Featured Today

ActionableAgile Analytics: Kanban / Agile Metrics, Forecasts

Checklist for Jira | Enterprise

Color Cards for Jira

JSU Automation Suite for Jira Workflows

JXL - Sheets Hierarchy Structure Sum-up

ScriptRunner for Jira



cstrong@arielpartners.com

https://www.linkedin.com/in/cstrong

https://www.arielpartners.com/atlassiansolutions

https://arielpartners.com/upcoming-courses/



